Dixie

Community Data*

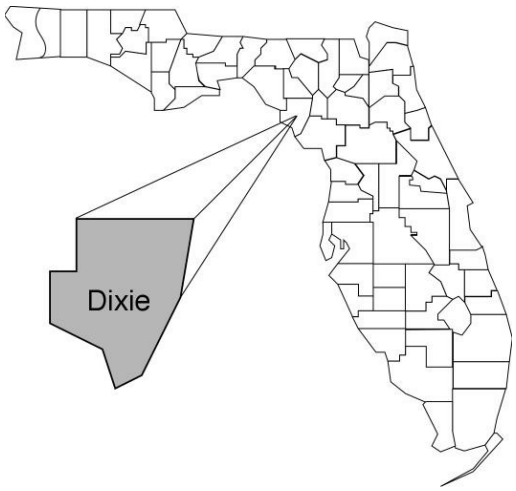

County Seat: Cross City pop. 1,801

County Land Area (Sq. Miles): 704.0

County Water Area (Sq. Miles): 159.7

Population (2004): 14,928

Projected (2010): 16,982

Population by Age Range:

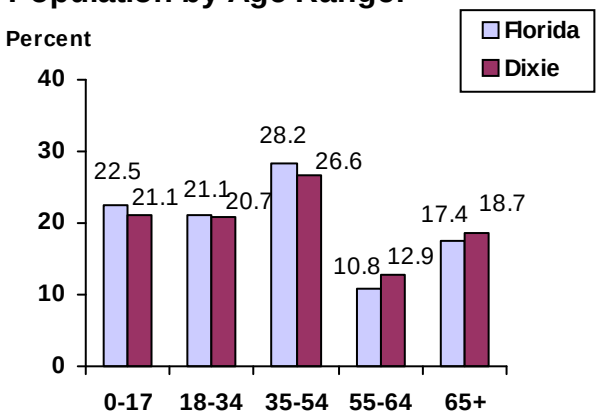

Median Age:

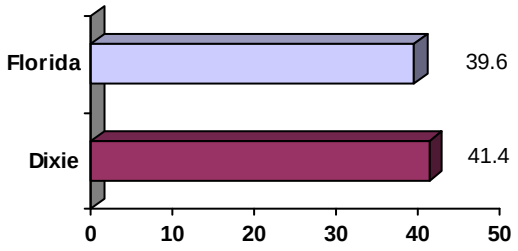

Population Density (per Sq. Mile):

Florida	325		
Dixie	21	Rank in State:	62

Per Capita Income ($):

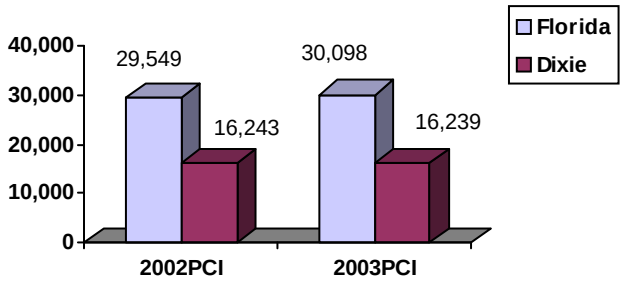

Unemployment Rate:

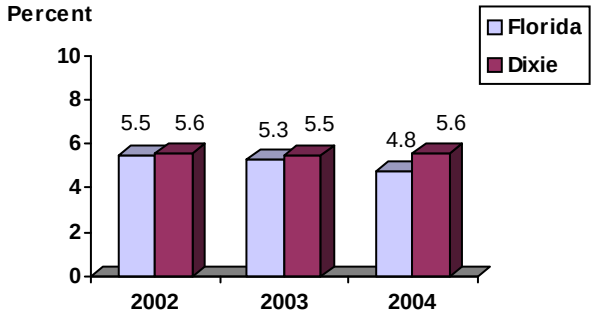

Crime Rate:

	Rate per 100,000 Pop.	Percent Change 2003 to 2004
Florida	4,855.3	-6.0
Dixie	3,382.9	-18.5

Births to Unwed Teenage Mothers:

	Number of Live Births	Births to Unwed Teen Mothers (number)	Births to Unwed Teen Mothers (percent)
Florida	218,045	20,449	9.4%
Dixie	155	15	9.7%

*Unless otherwise indicated, community data shows Florida Statistical Abstract information for 2004.

Dixie

Education Data*

PK-12 Public School Membership: 2,238

Rank: 60

PK-12 Membership by Race:

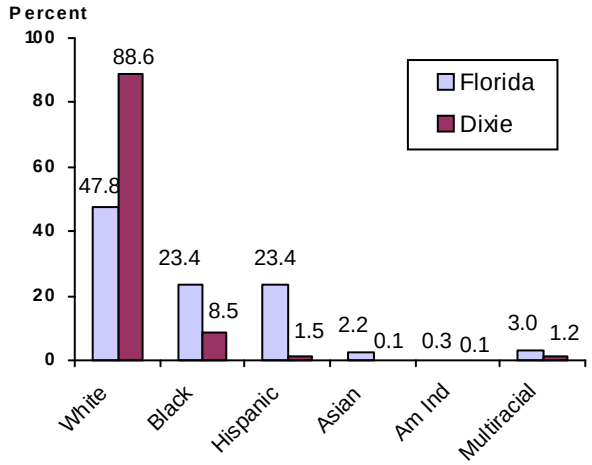

Special Needs Populations:

Free/Reduced-Price Lunch, ESE, and LEP Membership as a percentage of Total Membership

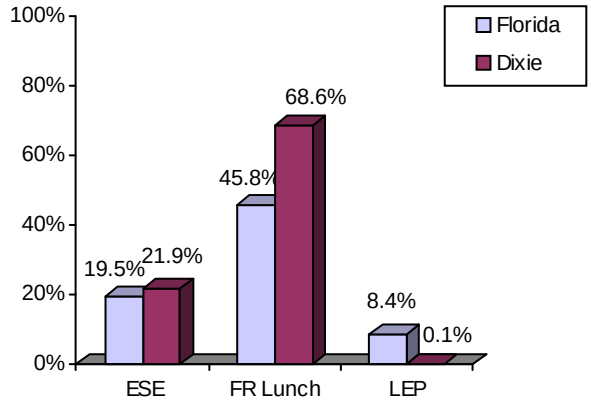

Administrators-to Staff Ratios:

	Administrators to Classroom Teachers	Administrators to Total Staff
Florida	1 :15.42	1 : 30.20
Dixie	1 : 8.00	1 : 18.81

Number and Type of Public Schools:

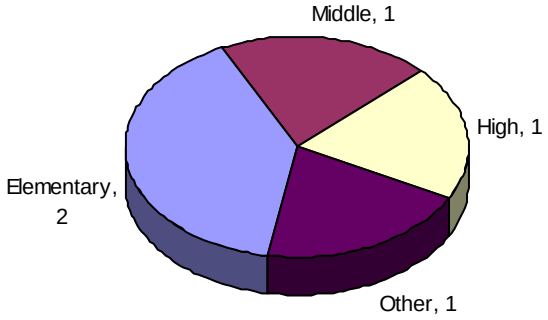

Average Teacher Salary by Degree Level:

	Bachelor's	Master's	Specialist	Doctorate
Florida	$39,492	$47,006	$55,238	$53,142
Dixie	$37,297	$44,283	$48,045	

All degrees: Florida = $42,702 Dixie = $39,121

Percentage of Teachers with Degree Beyond Bachelor's: 25.4%

Student Performance:

Percent Passing Grade 10 Florida Comprehensive Assessment Test

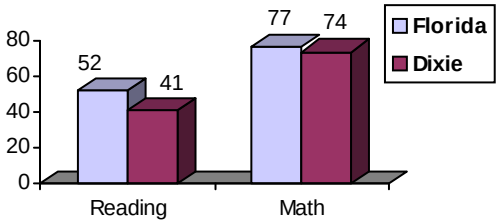

Florida Writing Assessment Scores (Scale: 0 - 6)

	Grade 4	Grade 8	Grade 10
Florida	3.9	4.0	3.9
Dixie	3.9	3.9	3.7

Dropout Rate:

Florida : 3.5% Dixie : 5.6%

Per-Student Operating Costs (2004-05):

	Florida	Dixie
Expenditures per FTE	$6,072	$6,107

*Education data is for 2005-06 unless otherwise indicated.