Escambia
Community Data*

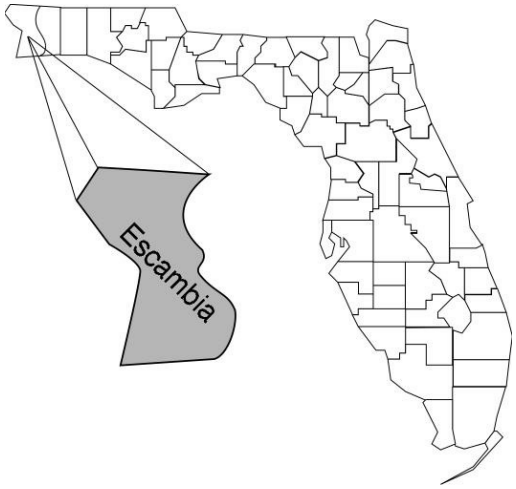

County Seat: Pensacola pop. 56,366

County Land Area (Sq. Miles): 662.4

County Water Area (Sq. Miles): 213.2

Population (2004): 307,226

Projected (2010): 325,402

Population by Age Range:

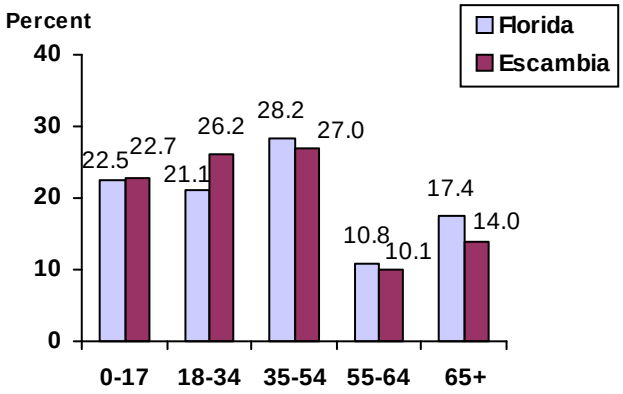

Median Age:

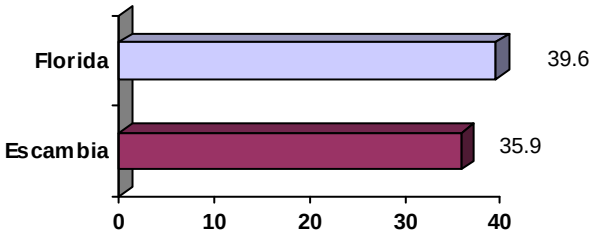

Population Density (per Sq. Mile):

Florida	325		
Escambia	463	Rank in State:	13

Per Capita Income ($):

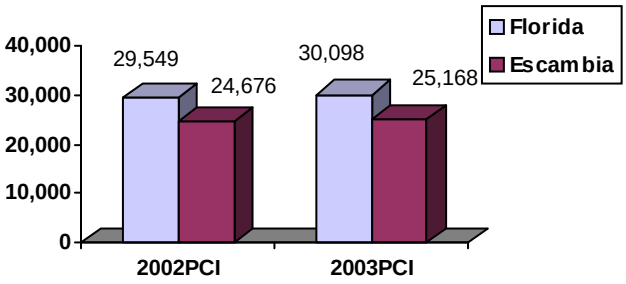

Unemployment Rate:

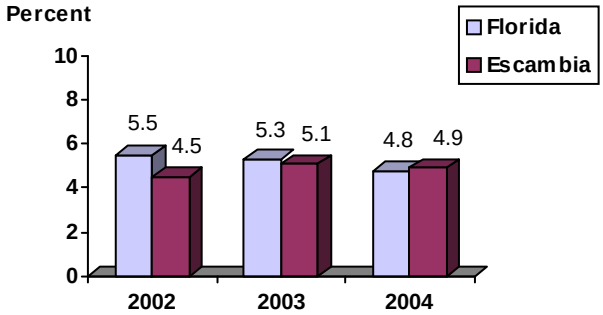

Crime Rate:

	Rate per 100,000 Pop.	Percent Change 2003 to 2004
Florida	4,855.3	-6.0
Escambia	4,298.5	-8.3

Births to Unwed Teenage Mothers:

	Number of Live Births	Births to Unwed Teen Mothers (number)	Births to Unwed Teen Mothers (percent)
Florida	218,045	20,449	9.4%
Escambia	4,056	470	11.6%

*Unless otherwise indicated, community data shows Florida Statistical Abstract information for 2004.

Escambia
Education Data*

PK-12 Public School Membership: 43,442

Rank: 15

PK-12 Membership by Race:

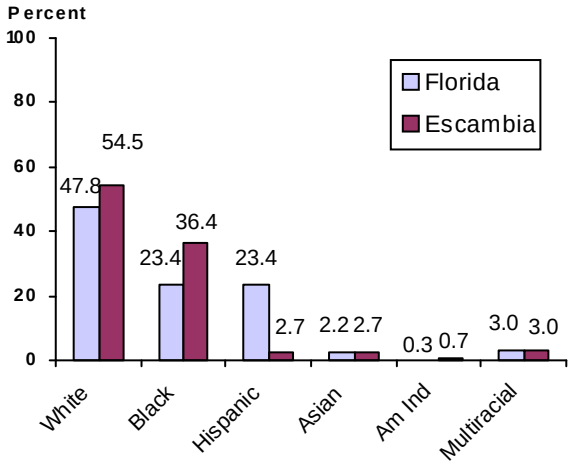

Special Needs Populations:

Free/Reduced-Price Lunch, ESE, and LEP Membership as a percentage of Total Membership

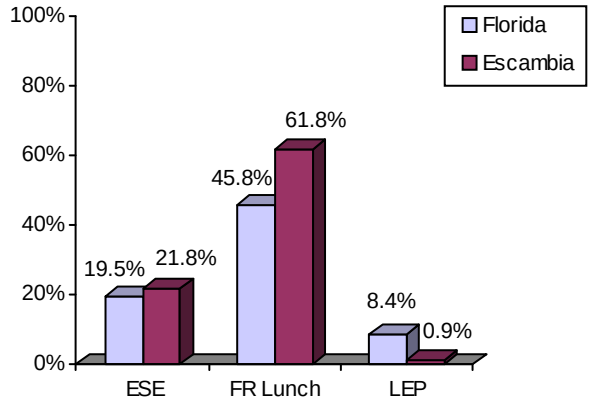

Administrators-to Staff Ratios:

	Administrators to Classroom Teachers	Administrators to Total Staff
Florida	1 :15.42	1 : 30.20
Escambia	1 : 18.61	1 : 37.28

Number and Type of Public Schools:

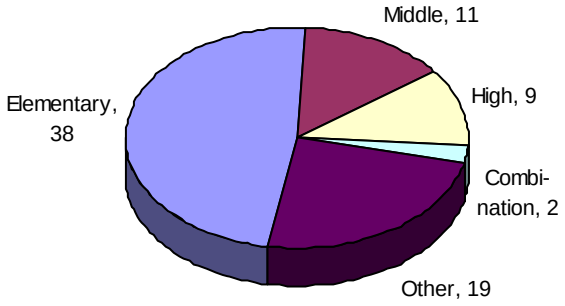

Average Teacher Salary by Degree Level:

	Bachelor's	Master's	Specialist	Doctorate
Florida	$39,492	$47,006	$55,238	$53,142
Escambia	$34,563	$41,205	$45,442	$42,443

All degrees: Florida = $42,702 Escambia = $37,402

Percentage of Teachers with Degree Beyond Bachelor's: 41.6%

Student Performance:

Percent Passing Grade 10 Florida Comprehensive Assessment Test

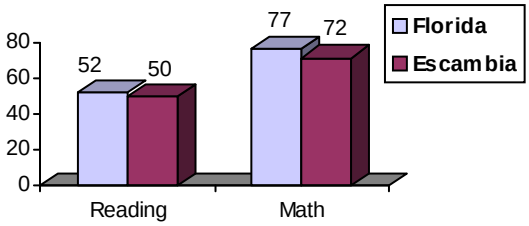

Florida Writing Assessment Scores (Scale: 0 - 6)

	Grade 4	Grade 8	Grade 10
Florida	3.9	4.0	3.9
Escambia	3.7	3.9	3.9

Dropout Rate:

Florida : 3.5% Escambia : 3.1%

Per-Student Operating Costs (2004-05):

	Florida	Escambia
Expenditures per FTE	$6,072	$6,012

*Education data is for 2005-06 unless otherwise indicated.